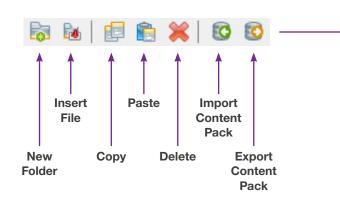
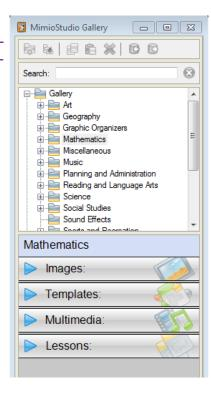


MimioStudio 10 Gallery / Windows Software Reference Card

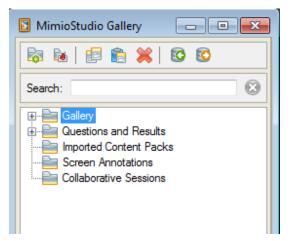




Click anywhere on the Category Tabs to expand.*

Then drag and drop objects onto your MimioStudio™ Notebook pages.

* Lessons tab not part of default Gallery for MimioStudio 10 software, but can be automatically added by dragging/dropping INK, PDF, or DOC files into the main Gallery folder or any subfolder, or into the gray space below the categories.



Main Folders:

Gallery - Contains a number of different folders used to categorize images, templates, multimedia, and lessons.

Questions and Results - Contains a variety of objects that can be used for creating multiple-choice questions. Also used with the MimioVote[™] assessment and the MimioMobile[™] app.

Imported Content Packs - Contains any MCFs that you've added to the Gallery from another resource, such as mimioconnect.com.

Screen Annotations** - Contains all saved Screen Annotation snapshots.

Collaborative Sessions** - Contains all saved Collaborate pages from MimioMobile/MimioPad[™] Collaborate sessions.

** Saved automatically to the Gallery.



For more info, please visit us at mimio.com. Join our worldwide teacher community at mimioconnect.com. © 2013 Mimio